Summer Picture Book Reading Activities



Book: Pig the Pug by Aaron Blabey

Directions: Read the book, Pig the Pug. Complete one activity each day.

Reading Read the book and search for rhyming words, after reading do the activity (pop up pug).	**Comprehension** Draw a picture of the beginning, middle, and end of the story. Parents write one sentence explain each drawing.	**Math** Pig the pug loved his toys. Find 10 of your toys. How many ways can you make 10 using your toys? Take a picture of your work. Paste on camera worksheet.
Writing Do you like dogs? Discuss with your parents why you like or dislike dogs. Draw a picture of your favorite animal. Parents please write one sentence to explain drawing ex: I like ...	**STEM** Make a tower of blocks or Legos. How tall can you build it before it falls? Try Again. Did you stack more or less the second time? Take a picture of both your towers the fist try and the second try. Paste them on the camera worksheet.	**Vocabulary** Reread the story. What do you think the words greedy, proceeded, and mend mean? Discuss with parent and choose one word to draw it's meaning. Parents write one sentence to explain drawing.
Comprehension Two characters in the story are Pig and Trevor. Explain to your parent how they are alike and how they are different . Parents please help you child complete the character trait worksheets.	**Math** Look at pages 8-9. Count how many dog toys you see. Now look at the last page. Which page has more toys? How many more?	**Writing** Write/draw a letter to someone who is on the mend. Remember to tell them to get well soon!.

INSTRUCTIONS FOR:
POP UP PUG

STEP 1: COLOR THE PICTURES AFTER SAYING THE WORD. YOU CAN DECIDE HOW MANY PAGES/TARGETS YOU WANT TO INCLUDE IN EACH CRAFT.

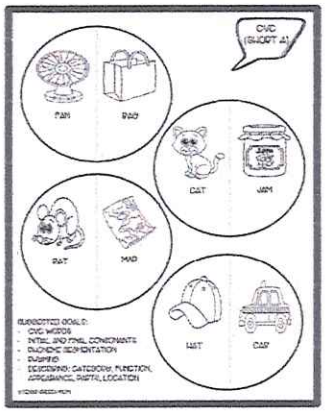

STEP 2: CUT OUT EACH CIRCLE AND FOLD IN HALF.



STEP 3: GLUE 3 BLANK SIDES OF THE CIRCLES TOGETHER.



STEP 4: USE THE LAST 2 BLANK SIDES TO ATTACH TO TEMPLAT. THIS WILL MAKE IT POP UP!



TEXAS speech MOM

POP UP: Pug Pals



NAME:

SPEECH mom

Rhyming /-ug/



pug



rug



tug

bug



dug



mug

jug

Draw another word that rhymes with pug!

Suggested goals:
- Phoneme segmentation
- Syllable Segmentation
- Describing: category, function, appearance, parts, location

©TEXAS SPEECH MOM

Name: _____

I can write or draw the beginning, middle, and end of a story.

Beginning	Middle	End

©MyDayInk

Math



Pig the Pug loved his toys. Find 10 of your toys. How many ways can you make 10, using your toys? Take a picture and paste.

Writing: Draw a picture of your favorite animal.

© PLAYFULLY PRIMARY

Stem

Take a picture of the block towers and paste it here. Which tower has more or less?

Tower 1

Tower 2

Vocabulary: Draw the meaning of one word (greedy, proceeded, mend..

© PLAYFULLY PRIMARY

Name: _____

Character Traits

Cut and paste 4 words from the boxes below to match Pig's qualities.



rude	thoughtful	greedy	nasty
friendly	selfish	generous	loving

© Glistening Gems 2018

Name: _____

Character Traits

Cut and paste 4 words from the boxes below to match Trevor's qualities.



bossy	friendly	gentle	greedy
caring	stubborn	wild	kind

© Glistening Gems 2018

Math

How many toys are on page 8 & 9: _____ How many toys are on the last page:_____

Circle the one that has more

Draw a picture of your favorite toy below